


#### Plan

- Introduction
- Design overview
- Key choices
  - What E-flow performance do we want/need?
  - Tracker
  - B-field (for vertexing)
  - Calorimetry
  - Magnet design

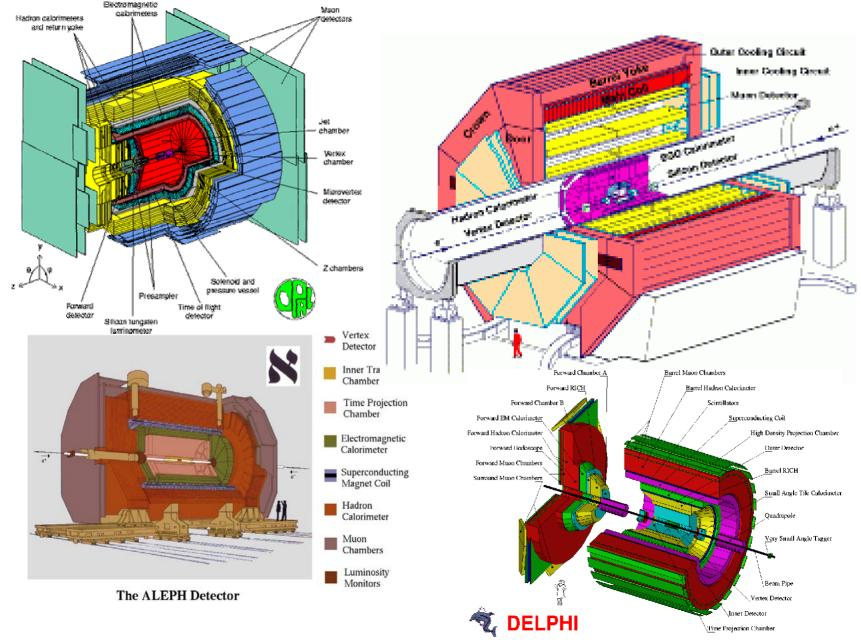


### Sociology


- Many of us think we know how (not) to do things from our previous experiments.
  - Can yield valuable insight. (eg.  $e^+e^-$  at  $\sqrt{s}=210$  GeV, SLC)
  - Can lead to the right answer for the wrong reason (this is OK)
  - Can lead to the wrong approach because of blinkered thinking
- => Essential to bounce ideas around and not accept conventional wisdom

It is interesting to see how the PETRA detectors did or did not lead to the more successful LEP experiments!

#### The LEP Detectors – same scale



### A really Large Detector: L3



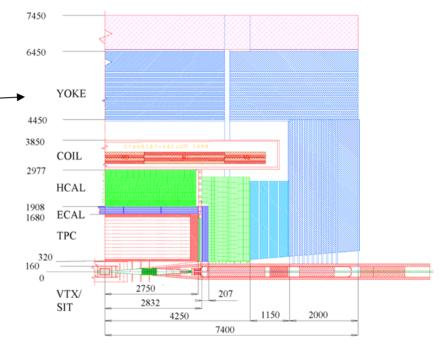
This is not the kind of large detector that is being considered!

### References to previous work



- Snowmass
   ResourceBook (LD)
- GLC
- TESLA CDR
- JLC

Also new initiative, discussed by S. Komamiya, similar to LDmar01, emphasizing large R calorimetry



Global effort can pool resources, take advantage of existing work, and with a cooperative spirit, advance this type of detector design towards the real world of physics opportunity

#### Detector design overview

- Detector design should be able to do excellent physics in a cost effective way.
  - both the physics we expect, and the new unexpected world that awaits
- Very good vertexing and momentum measurements are desirable.

$$\sigma_{\rm b} = 5 \oplus 10/(p\beta \sin^{3/2}\theta) \ \mu {\rm m}$$
  $\sigma(1/pT) \le 7 \times 10^{-5} \,{\rm GeV^{-1}}$ 

Reasonably good electromagnetic energy measurement.

$$\sigma_{\rm E}/\rm E \approx 10\%/\sqrt{\rm E} (\rm GeV) \oplus 1\%$$

- The physics demands hermeticity and the physics reach will be significantly greater with state-of-the art energy flow
  - Close to  $4\pi$  steradians.

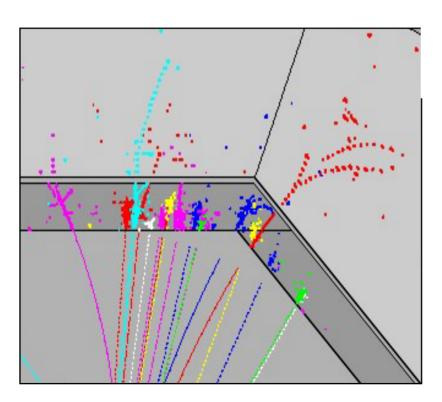
- Close to 
$$4\pi$$
 steradians.  
- Bubble chamber like track reconstruction.  $\sigma_{E_{jet}}/E_{jet} \approx 30\%/\sqrt{E_{jet}}$  (GeV)

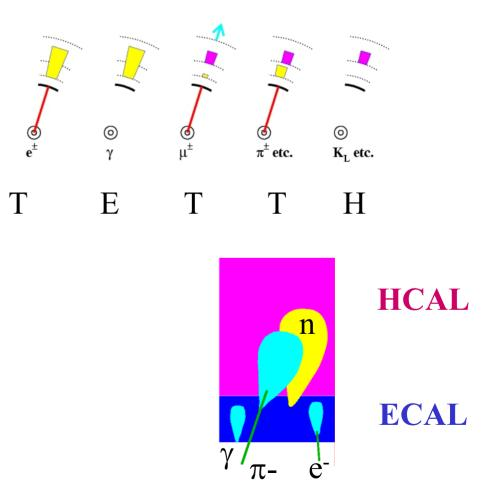
- An integrated detector design.
- Calorimetry designed for resolving individual particles.

#### What is E-flow?

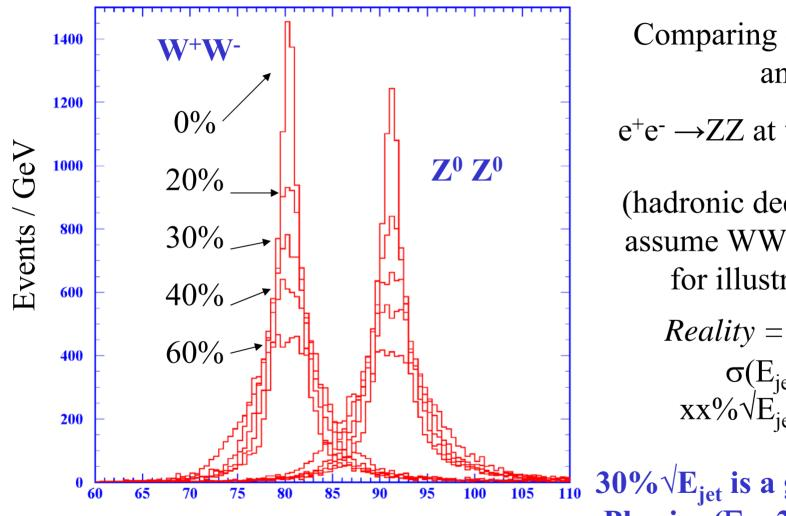
See Henri Videau's talk at Paris LCWS for a thorough introduction

Particle-by-particle event reconstruction





## Di-jet mass distribution vs $E_{\text{iet}}$ resolution



No kinematic fits, just direct measurement

Average di-jet mass (GeV)

Comparing e<sup>+</sup>e<sup>-</sup> →WW and

 $e^+e^- \rightarrow ZZ$  at  $\sqrt{s}=300$  GeV

(hadronic decays only, assume WW:ZZ = 1:1for illustration)

> *Reality* = 7:1 !  $\sigma(E_{jet}) =$  $xx\%\sqrt{E_{iet}}(GeV)$

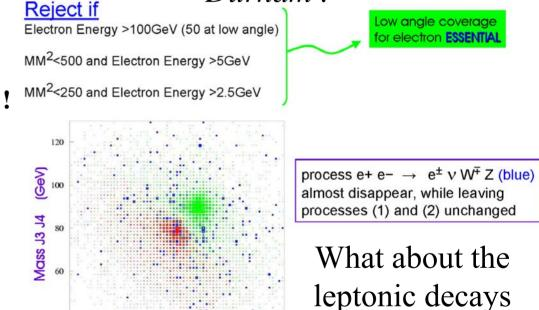
 $30\%\sqrt{E_{iet}}$  is a good target. Physics ( $\Gamma_{\rm w}$ =2 GeV) may demand even more!

#### Physics benchmarks – do not oversell!

- Chosen benchmarks can become scientifically questionable.
  - Eg. We may really not care all that much about separating vvWW from vvZZ (if light Higgs found)
- If we plan to take these seriously for detector design decisions, we really should be using all of the detector's capabilities, and doing the ultimate analysis ~ impossible!
  - Applicable kinematic fits (see previous slide !!)
  - Non-hadronic decays of W and Z
  - b and c-tagging
  - electron vetoes
  - Including backgrounds
  - Including systematics
  - Etc, etc.
- Let's use some common sense too!

Example: TESLA TDR analysis retains large evWZ contamination

My crystal ball predicts that at Durham:



(GWW)?

J.C. BRIENT

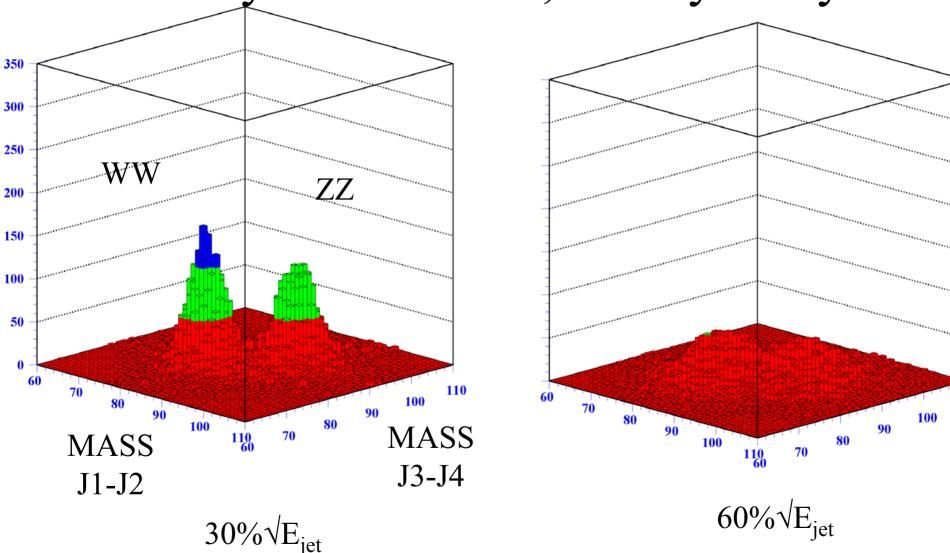
Jean-Claude shows it can be removed and claims the best way to do the analysis is to also use b-tagging (see extra slides)

(GeV)

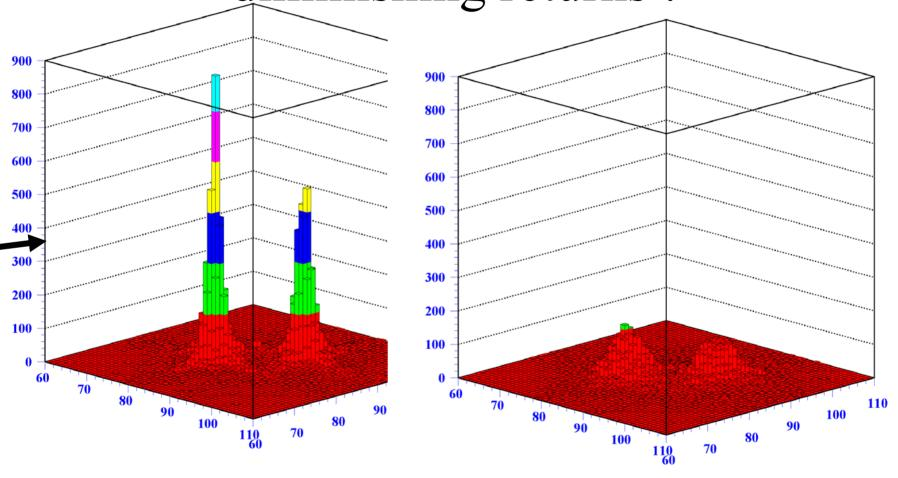
Mass J1 J2

ECFA workshop Durham

1 1



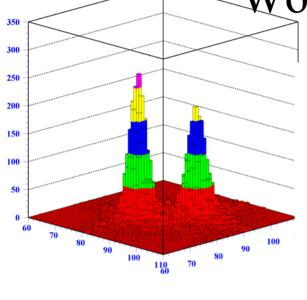
But, clearly 30% is far from the point of diminishing returns!



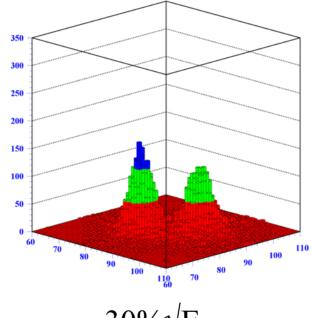
Intrinsic W, Z width only (perfect resolution)

 $30\%\sqrt{E_{jet}}$ 

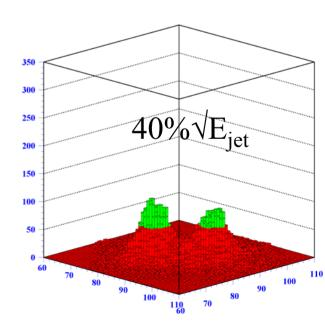
Wouldn't 20% be really something!



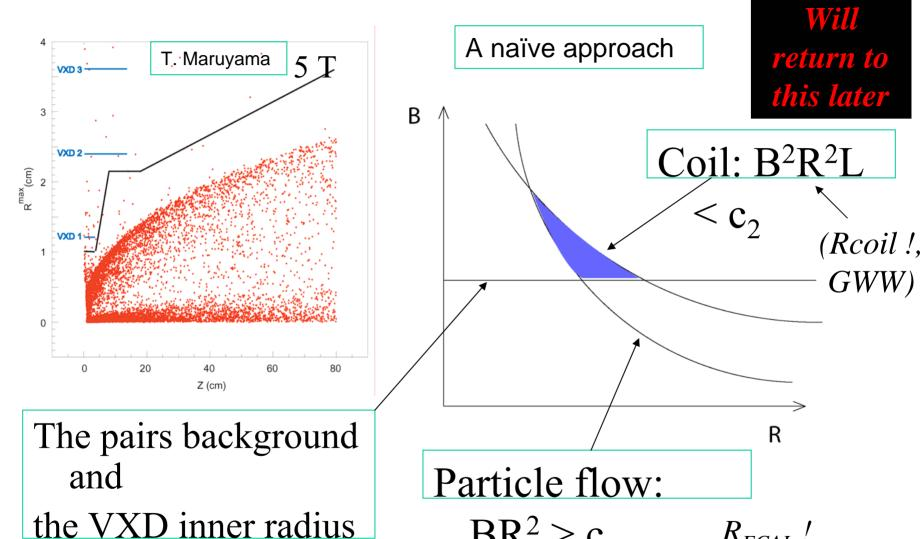
 $20\%\sqrt{E_{jet}}$ 



 $30\%\sqrt{E_{jet}}$ 



#### Large or small detector?



 $BR^2 > c_1$ 

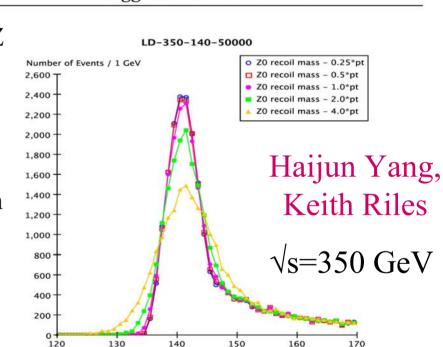
⇒ minimum B

(R. Frey, LCWS2004)

 $R_{ECAL}!$ 

# Momentum resolution constraints on tracker

- Long standing performance driver
   assumed to be recoil mass to dimuon in Z
   H.
- LDMar01 detector has  $\Delta(1/p_T) = 3 \times 10^{-5}$
- Plots include beam constraint
- Definitely good enough for Warm. Should be reverified *again* if the decision is Cold (less beamstrahlung)
- LD assumes point resolution of 120 μm in TPC. R&D suggests 50-70 μm achievable.
- TPC Tracker does not need to be "truly huge" to meet the momentum resolution specs.



**Higgs Mass Distributions** 

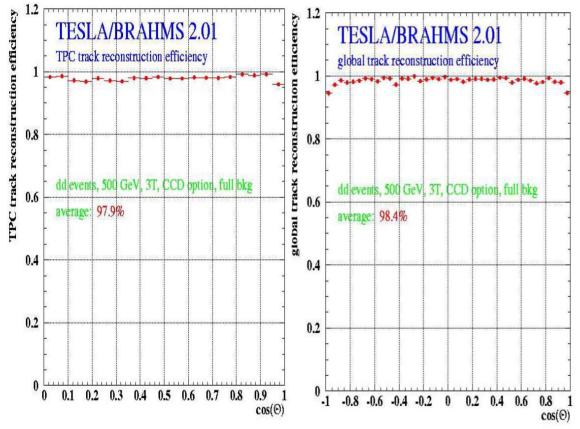
• FAST MC:  $ZH \rightarrow \mu^+\mu^- X(\gamma)$ ,  $M_H = 140$  GeV, LDMAR01

ZO Recoil Mass (GeV)

• Higgs mass distributions. Track momentum resolutions  $\Delta(\frac{1}{P_t})$  are re-scaled by factor fac(0.25, 0.5, 1.0, 2.0, 4.0).

#### Tracking Performance

- preliminary results for tracking performance:
  - look at dd events



Using real expt.
(ALEPH+DELPHI+OPAL)
reconstruction software


Fake rate: 0.4% CCD only: 97.4% / 10% APS only: 92.4% / 0.7% split tracks 3%

> Will do even better

Simulation includes full background, including backsplashes from the outer detectors

excellent reconstruction efficiencies even in complicated environment

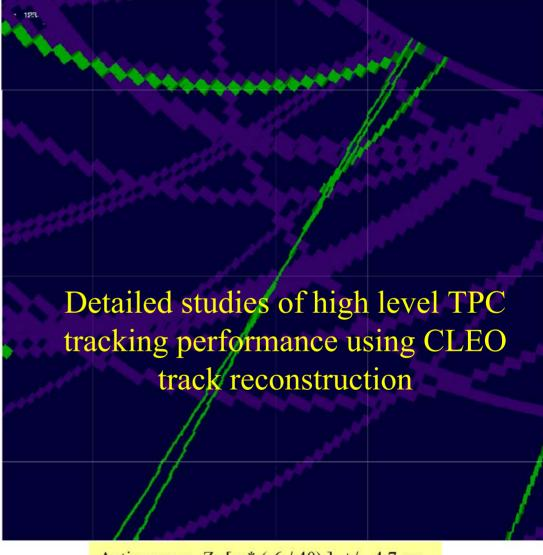
#### Remaining track overlap when taking advantage of Z separation



The z separation is often too small to provide track separation.

crossing tracks in r-f, and z-separation = 1 mm.

But, track reconstruction can be efficient for very close tracks by using information from regions where the tracks are isolated. This is an advantage of the pat. rec. used in this study.



Active cone: Z=[r\*(-6/40)] +/- 4.7 cm



### Tracker technology choice

- For,  $BR_{tracker}^2 > 7.5 \text{ T m}^2$ , proponents are confident that a TPC can deliver the momentum performance (in combination with VTX)
  - True 3-D imaging tracker with  $> 10^9$  volume pixels
  - Pattern recognition very robust wrt occupancy
  - Provides modest dE/dx (4-5%) for "free". Will make low p electron-ID superb. (but e-ID probably already superb)
  - Robust V<sup>0</sup>-finding
  - Can increase safety margin re backgrounds with gas choices, R<sub>in</sub> (see M. Ronan talk)
  - Long-standing strong international R&D program
- While a solid-state detector could also deliver the high-p<sub>T</sub> momentum performance, such a device is challenged by
  - track reconstruction robustness
  - material budget
  - z-segmentation

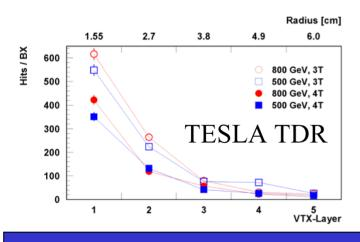
#### Vertexing constraints?

need something like:  $\sigma_b = 5 \oplus 10/(p\beta \sin^{3/2}\theta) \mu m$ Driven by  $R_{out}/R_{in}$ Driven by  $R_{in}$ ,

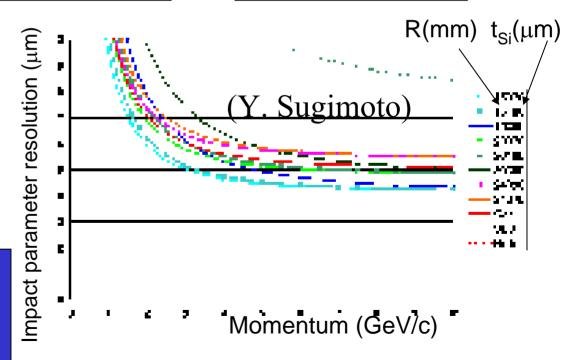
(magnification factor)

Driven by  $R_{in}$ ,

material



May need to compromise a little if B-field is lowered, but is superb charm-tagging really so paramount?



#### How to do E-flow well?

- 1) Reconstruct charged tracks robustly, with high efficiency and reasonable p resolution.
  - Performance = f (B  $R_{tracker}^2$ ,  $N_{hits}$ ,  $\sigma_{point}$ , PATREC)
- 2) Measure photons in ECAL. Avoid double counting of charged tracks in ECAL. Mainly charged-hadron/photon separation.
  - Performance =  $f(B R_{ECAL}^2, ECAL)$  properties, algorithms)
  - For the same  $R_M$  and  $X_0$ , the higher  $B R_{ECAL}^2$  wins.
  - Tungsten and a compact readout is the key to keeping R<sub>M</sub> low
- 3) Measure neutral hadron energy in ECAL and HCAL avoiding contamination from charged particles, photons.
  - Performance = f (above factors, granularity, etc)

### Intrinsic resolution / σ confusion

- $\sigma^2_{jet} = \sigma^2_{intrinsic} + \sigma^2_{confusion}$
- Generic intrinsic resolution assumptions lead to jet energy resolutions  $\approx 18\% \sqrt{E_{jet}}$  (see backup slides)
- So, if  $\approx 30\% \sqrt{E_{jet}}$  is the goal, then  $\sigma_{confusion}$  needs to be  $\leq 24\% \sqrt{E_{jet}}$ .

⇒ Detector concept should focus on resolvability of particles within jets.

 $\Rightarrow$  Large  $R_{ECAL}$ ,

 $\Rightarrow$  Large  $R_{HCAL}$ 

What are the components of  $\sigma_{\text{confusion}}$ ?

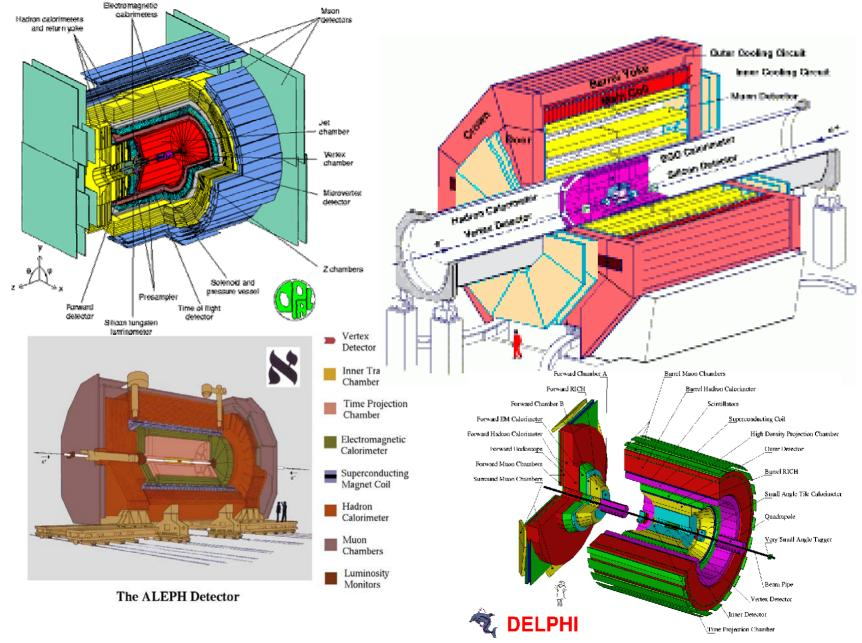
### What's most important?

Design studies must answer this systematically. Here's my take.

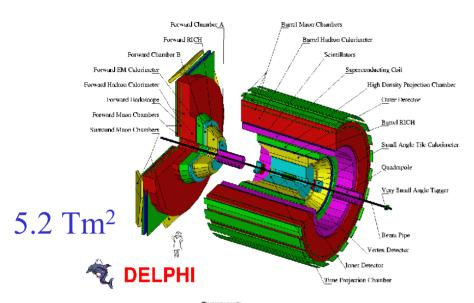
- 1) Reconstruct charged tracks robustly, with high efficiency and correct track parameters (in z too!).
  - Obviously a pre-requisite
- 2) Measure photons in ECAL. Avoid double counting of charged tracks in ECAL. Mainly charged-hadron/photon separation.
  - Seems to be the heart of the problem
- 3) Measure neutral hadron energy in ECAL and HCAL avoiding contamination from charged particles, photons.
  - At some level, doing 1 and 2 well, will take care of 3??

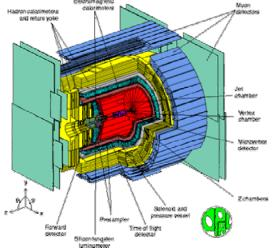
#### The calorimetry is key!

#### The LEP Detectors – same scale

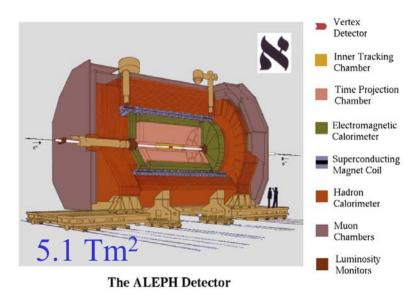


### The LEP Detectors $-BR_{ECAL}^2$ scaling





2.6 Tm<sup>2</sup> (B=0.435T)





L3: 0.14 Tm<sup>2</sup>

(in visual area)

The LC detector should be aiming for  $BR_{ECAL}^2 > 10 \text{ Tm}^2$ 

NB. CMS has only 8 Tm<sup>2</sup>

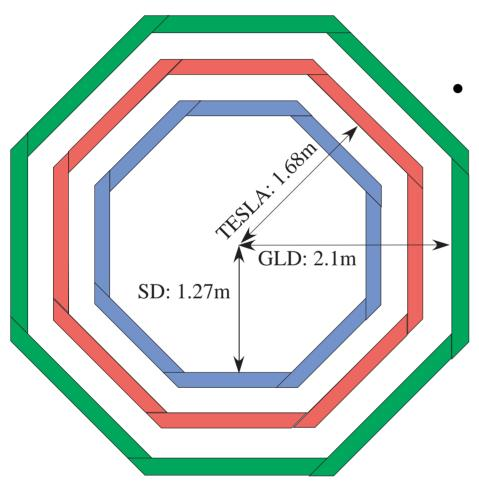
#### Starting points

- JLC report 1992. Scale up OPAL?
- TESLA CDR circa 1996. Led by Ron Settles: scale up ALEPH. B=3T.
  - TDR. Iterated to 4T (because CMS think it's possible)
- North American "Large Detector". Build a detector with a TPC tracker (Mike Ronan).
- This talk starts from the perception/prejudice that indeed "the calorimetry is key".

### Why is the calorimetry key?

- Calorimetry technology choices dictate R<sub>ECAL</sub>
- EM calorimeters will be expensive
- Costs of particular EM calorimeters with the same compactness ( $R_M$  and  $X_0$ ) scale with  $R_{ECAL}^2$
- The arguably best solution, "Si-W partout", inevitably has a high cost per unit volume. The TESLA TDR Si-W ECAL may cost as much as 250 M\$ ( $R_{ECAL}$ = 1.68 m, B  $R_{ECAL}$ <sup>2</sup>=11.3 Tm<sup>2</sup>).
- Alternative solutions eg. W-Scintillator or Si-W-Scintillator hybrid may give competitive performance more cost effectively. (the key is the W and the compactness)

#### **EM Calorimeters**



Area of EM CAL (Barrel + Endcap)

- SD:  $\sim 40 \text{ m}^2 / \text{layer}$ 

- TESLA:  $\sim 80 \text{ m}^2 / \text{layer}$ 

- LD:  $\sim 100 \text{ m}^2 / \text{layer}$ 

- (JLC:  $\sim$ 130 m<sup>2</sup> / layer)

GWW:  $BR_{ECAL}^2 = 8$ , 11.3, 12.0, 13.2 Tm<sup>2</sup>

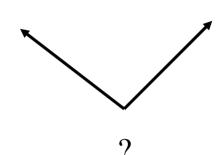
## Some opening gambits & possible consequences

- "Physics can make do with BR<sub>ECAL</sub><sup>2</sup> < 10 Tm<sup>2</sup>, Si-W is cost effective"
- "Let's do Si-W"
- How can you build it for just xxx/2 M\$?
  - Reduce R<sub>ECAL</sub>
  - And/or, worsen  $\sigma_E/E$  (less layers)
  - Not enough Rtracker for gaseous tracker.
  - Silicon tracker
    - Add material.
    - Lose PATREC robustness
    - Lose dE/dx
  - Answer: "If proposal A gets
     xxx/2 MS, we really need zzz
     MS to be competitive in energy flow with proposal A"

- "Physics needs  $BR_{ECAL}^2 > 10 \text{ Tm}^2$  and Si-W is probably not the most cost effective solution"
- "can't afford nominal Si-W"
  - Develop ECAL design with lower cost per unit volume and competitive R<sub>M</sub>, X<sub>0</sub>
    Increase R<sub>ECAL</sub>, investigate HCAL outside coil
- Lots of space for a gaseous tracker
  How can you build it for just
  xxx/2 M\$?
- Answer: "We really need yyy M\$ to meet our revised upward physics specs.
   With xxx/2 M\$, we would reduce R<sub>ECAI</sub> a little and still do much better than proposal B"

### My hermeticity pecking order

In most physics analyses with missing energy the first priority is identifying that there is genuine missing transverse momentum, how well you measure  $\Sigma p_T$  is another issue.



- Electrons
- Photons
- Multi-particle Jet
- Isolated charged particles
- Muons
- Occupancy eg. Background, cosmics etc?
- Taus
- Last and by far least important:  $K_{L}^{0}$ , neutron

#### Cost Estimates

- Published cost estimates for TESLA, SD and LD are in TESLA TDR, Snowmass
- Given the uncertainties, extensive discussion is inappropriate.
  - Major cost for SD, LD: magnet.
  - Major cost for TESLA : Si-W ECAL.

Magnet prices are scary!

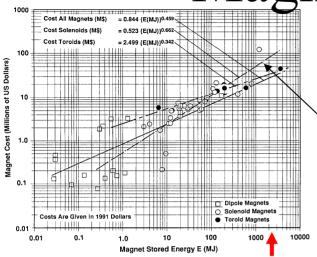


Figure 1. Superconducting Magnet Costs Versus Magnet Stored Energy.

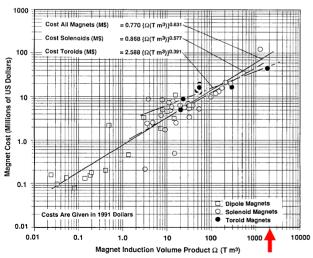


Figure 2. Superconducting Magnet Cost Versus Field-Magnetic Volume Product.

• Seems hard to envisage something much more aggressive than CMS in stored energy (2.5 GJ).

- PDG quotes,
   cost ~ U<sup>0.66</sup> but based on
   old, scarce unreferenced
   data (in 1991\$)
- Suggests we should be careful about assuming less than linear scaling of cost vs stored energy cf CMS

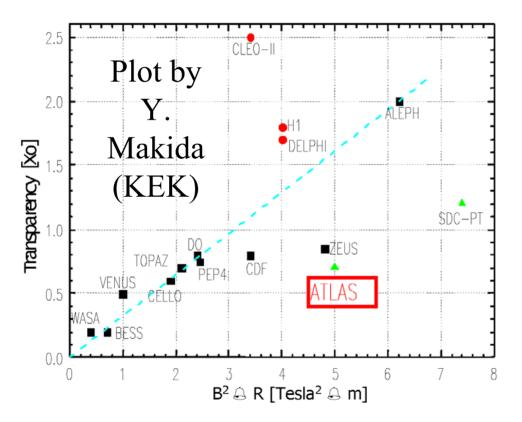
Green, Byrns, St. Lorant, 1992

### R&D on magnet design ??

- The choices regarding the solenoid geometry and engineering design have a major impact on the detector design and cost.
- HCAL outside solenoid option  $\rightarrow$  emphasize "transparency" in  $X_0$ ,  $\lambda$  ( $\sim$  B<sup>2</sup> R for  $X_0$ )
  - Could a detector internal to the cryostat be remotely feasible with a multi-conductor approach? (liquid He! not liquid  $N_2$ .)
- Shouldn't there be more effort in the direction of magnet R&D?

#### HCAL outside coil?

# Transparency of the ATLAS solenoid and other solenoid

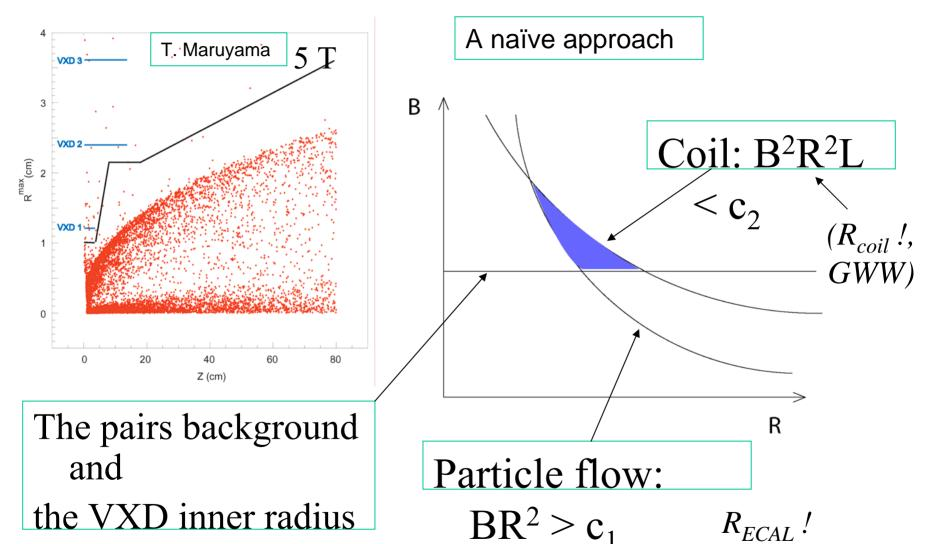


For B=3 T, R<sub>ECAL</sub>=2.0 m, maybe 6 X<sub>0</sub> is feasible

How does E-flow performance change as HCAL is placed outside a "thin" solenoid?

N.B. R<sub>HCAL</sub> increases too!

#### Large or small detector?

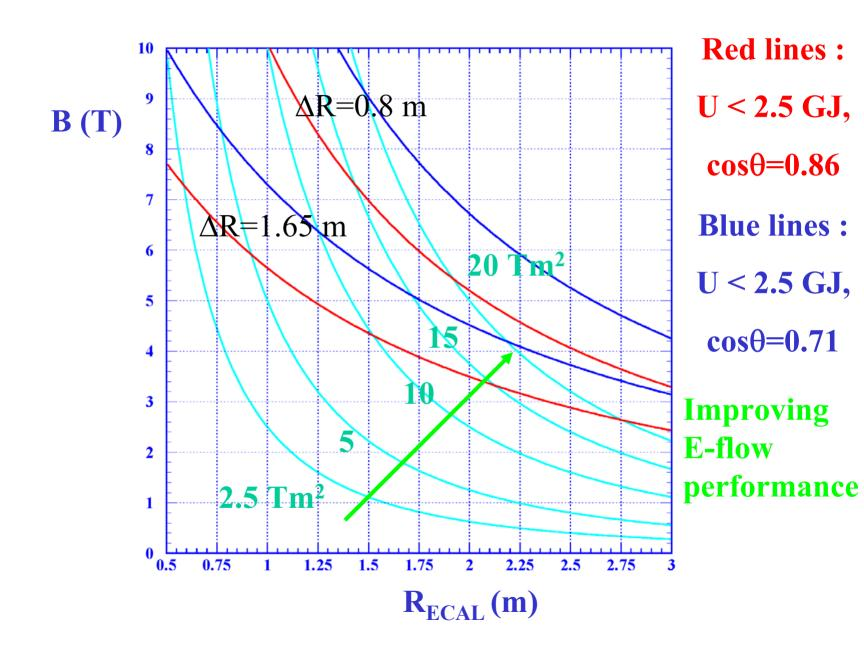


 $\Rightarrow$  minimum B

(R. Frey, LCWS2004)

### Basic assumptions/dependencies

- Stored energy in coil:  $U\approx 0.5(\pi/\mu_0)B^2R_{coil}^2L_{coil}$
- Assume 2.5 GJ (CMS) is a practical technical and fiscal upper limit.
- Energy flow performance depends on  $BR_{ECAL}^2(R_{ECAL} = inner radius of ECAL)$
- Detector aspect ratio. (relates  $R_{coil}$  to  $L_{coil}$ ).
  - Take  $cos\theta = 0.86$  by default. Study 0.80, 0.71 too.
  - (needs to be revised, I used the ECAL aspect ratio, not the coil in slides)
- $R_{coil} = R_{ECAL} + \Delta R$ , where  $\Delta R$  accounts for space for calorimetry internal to the mean coil radius and coil cryostat, inner windings etc.
- Two choices.
  - i):  $\Delta R=1.65$  m (CMS-like, substantial room for HCAL inside coil)
    - ii) :  $\Delta R = 0.8$  m (ALEPH-like, ECAL only inside coil).



#### $\cos\theta = 0.86$ . U < 2.5 GJ, HCAL inside coil ( $\Delta R = 1.65$ m)

**B** (T)

Red line: U = 2.5 GJ

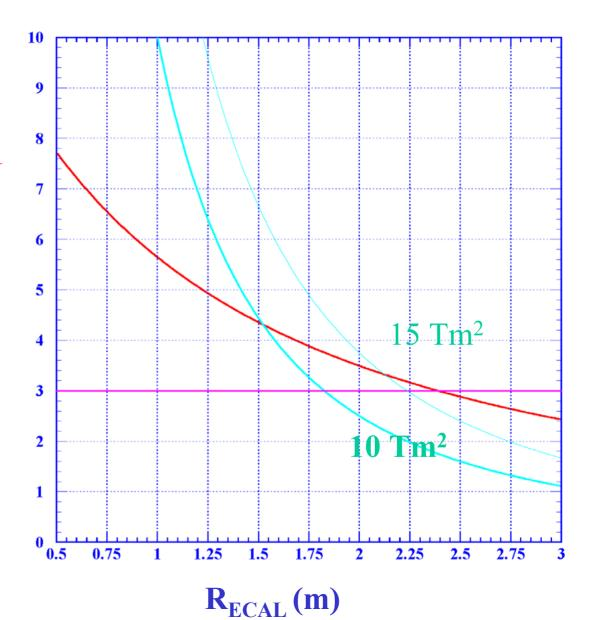
Heavy cyan line:

10 T m<sup>2</sup> contour.

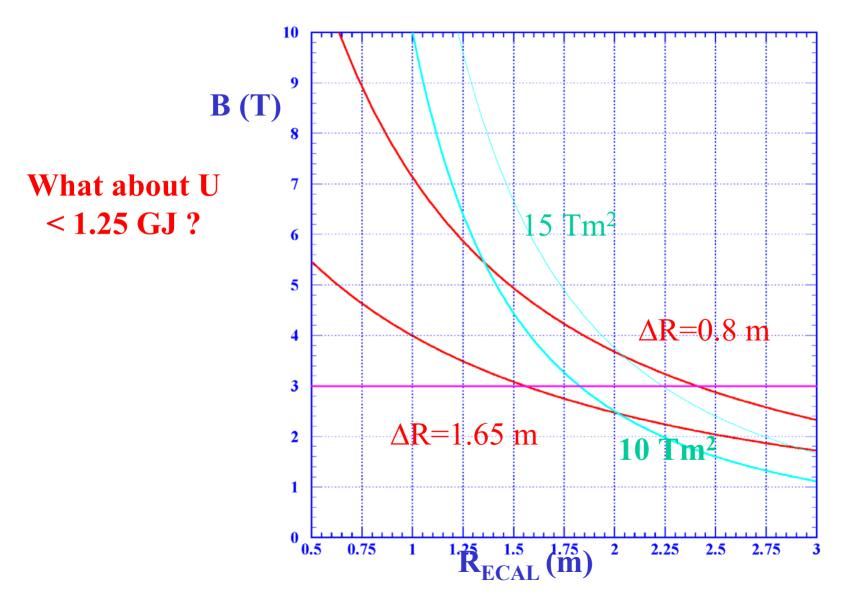
Light cyan line:

15 T m<sup>2</sup> contour.

Purple line: minimum B-field needed?

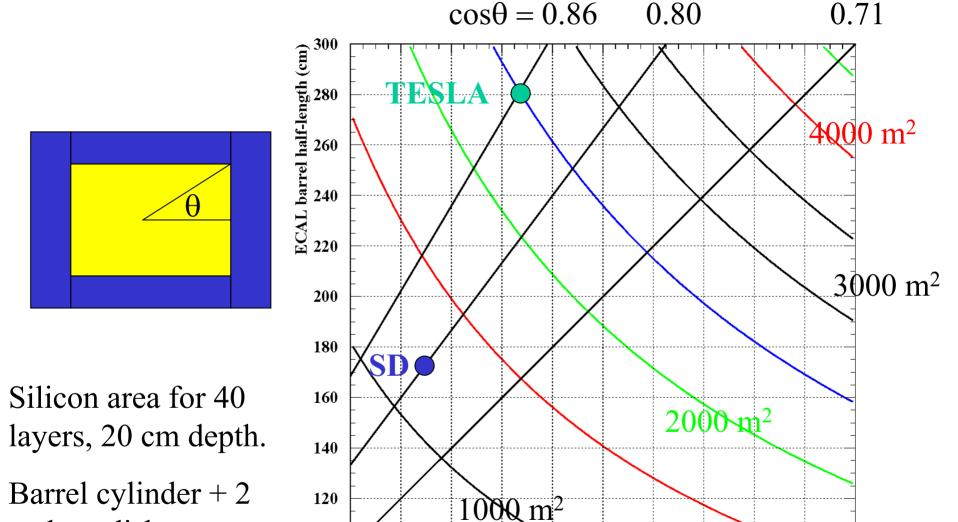


## CMS magnet (2.5 GJ) is challenging!



#### **ECAL** geometry

endcap disks



How much should we fight for superb E-flow in the endcap?

ECAL internal radius (cm)

## Concluding remarks

The detector design concept with large volume gaseous tracking has broad support in each region.

- It appears to be a detector concept that is feasible.
- Needs R&D support in North America.
- TPC tracking is a natural front-runner for such a detector.
- The calorimetry solution is key to the physics and costing.
- A concerted inter-regional effort, with open participation, focussed on the main design issues, can explore the design parameters, and deliver a design concept worthy of the LC accelerator
- Scientific cross-checks DEMAND 2 viable detectors
  - SiD is a development which will foster a complementary detector design.
  - Is it viable?
  - Urge cooperation on issues of common interest (eg. magnet, calorimetry)

## Acknowledgements

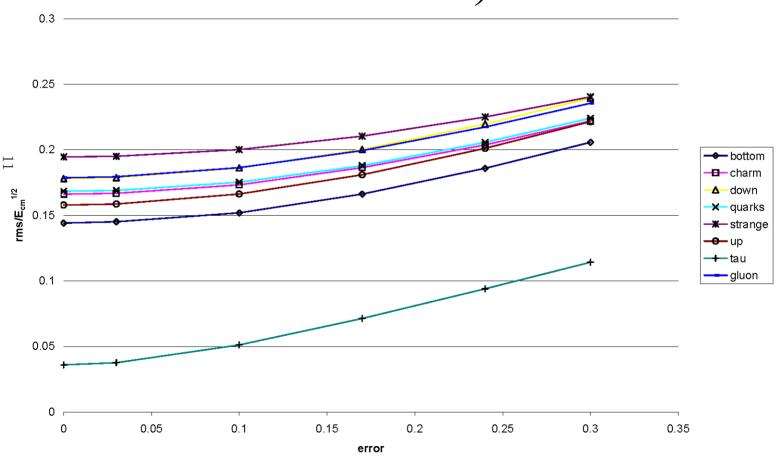
T. Behnke, M. Breidenbach, J Brau, J-C Brient, S. Komamiya, K. Riles, M. Ronan, R. Settles, H. Yamamoto, H. Yang

mistakes are mine though!

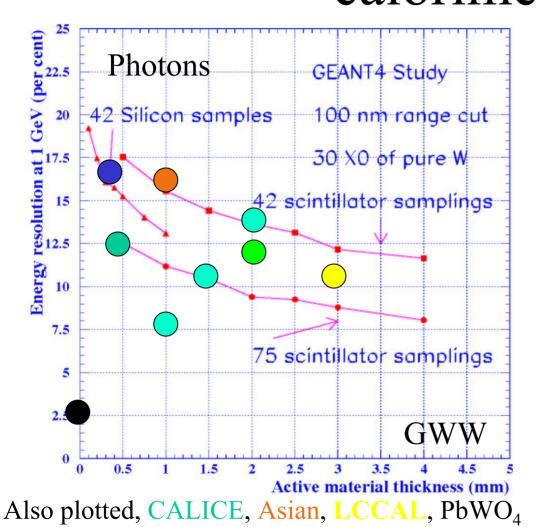
## Backup slides

## Dependence of E-jet resolution on EM energy resolution (stochastic

emcal stochastic
91 (CPTTTT)



## Energy resolution for sampling W calorimeters



42 layers = 2.5 mm W

56 layers = 1.75 mm W

75 layers = 1.4 mm W

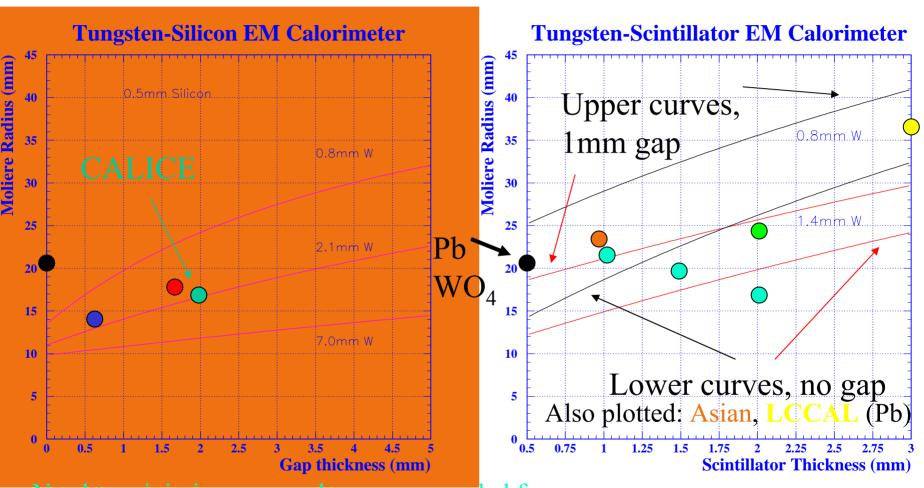
135 layers = 0.78 mm W

Cost issues:

W cost ≈ independent of thickness if rolled?

Si and scintillator scale as area, and can be more expensive if thinner.

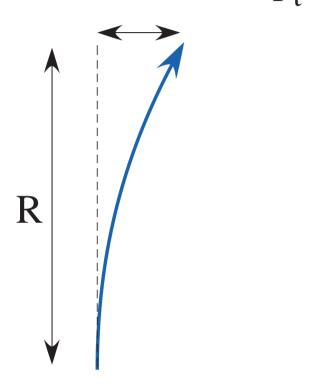
## Compactness

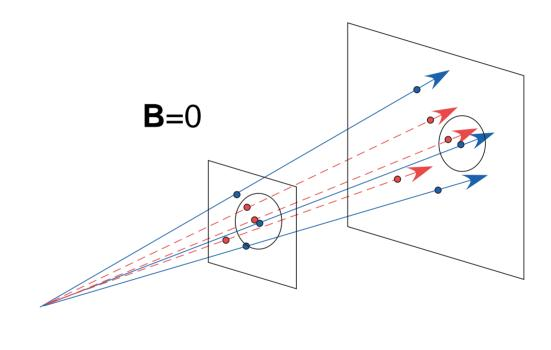


Need to minimise gaps, reduce space needed for fiber routing, by sharing fiber routing gaps among layers

Assume 25% of scintillator thickness used for readout

 $d = 0.15BR^2/p_t$ 





• Figure of merit : Calorimeter

$$\Box \ \sigma_{jet}^{\ 2} = \sigma_{ch}^{\ 2} + \sigma_{\gamma}^{\ 2} + \sigma_{nh}^{\ 2} + \sigma_{confusion}^{\ 2} + \sigma_{threashold}^{\ 2}$$

- Separation of charged particles and  $\gamma$ /nh is important (See H.Videau's talk at LCWS2004)
- Charged particles should be spread out by B field
- Lateral size of EM shower of  $\gamma$  should be as small as possible ( $\sim R_m^{\text{effective}}$ : effective Moliere length)

Barrel: B R<sub>in</sub><sup>2</sup>/ R<sub>m</sub> effective

Endcap: B Z<sup>2</sup>/ R<sub>m</sub> effective

R<sub>in</sub>: Inner radius of Barrel ECAL

Z: Z position of EC ECAL front face

(Actually, it is not so simple. Even with B=0, photon energy inside a certain distance from a charged track scales as  $\sim R_{in}^2$ )

## Merits of Huge Detector

#### **Good Jet Energy (Particle) Flow Measurement**

Good charged track separation in a jet at the inner surface of the calorimeter large  $BR^2\,$ 

#### Pattern recognition is easier

large n with thin material, small number of low momentum curling tracks

Good momentum resolution for charged particles large  $BR^2\sqrt{\ }n$ 

S. Komamiya

Good dE/dx measurement for charged particles large n

Smaller relative volume of the dead space

small  $\Delta V/V$  for constant  $\Delta V \propto n$ 

Two track separation, Larger efficiency for Ks and  $\Lambda$  (any long lived) large  $BR^2$  , larger R

## Comparison of Detector Models LD = Minimally modified one

		SD	TESLA	LD
Solenoid	B(T)	5	4	3
	Rin(m)	2.48	3.0	3.75
	L(m)	5.8	9.2	8.4
	$E_{st}(GJ)$	1.4	2.3	1.2
Tracker	$R_{\min}(m)$	0.2	0.36	0.40
	R <sub>max</sub> (m)	1.25	1.62	2.05
	σ(μm)	7	150	150
	N <sub>sample</sub>	5	200	220
	δpt/pt <sup>2</sup>	3.9e-5	1.5e-4	1.1e-4

S. Komamiya

Comparison of Detector Models

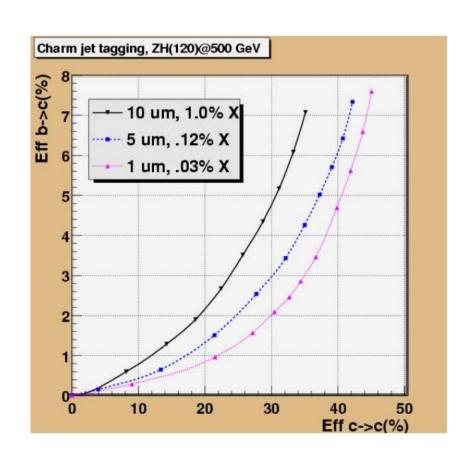
		SD	TESLA	LD
ECAL	R <sub>in</sub> (m)	1.27	1.68	2.1
	p <sub>t</sub> <sup>min</sup> (GeV/c)	1.9	2.0	1.9
	BR <sub>in</sub> <sup>2</sup>	8.1	11.3	13.2
	Type	W/Si	W/Si	W/Sci
	R <sub>m</sub> (mm)	18	24.4	16.2
	$BR_{in}^2/R_m$	448	462	817
	Z	1.72	2.83	2.8
	BZ <sup>2</sup> /R <sub>m</sub>	822	1311	1452
	$X_0$	21	24	27
Total	λ	5.5	5.2	6.0
	t (m)	1.18	1.3	1.4

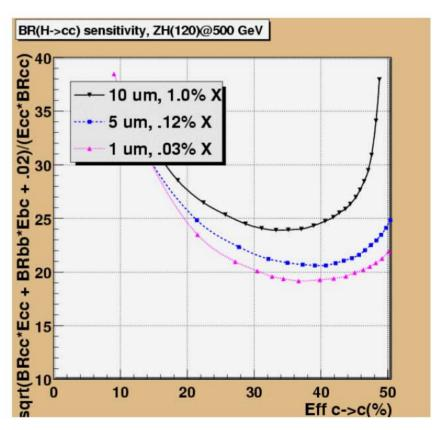
- The LC detector optimized for "Energy Flow Algorithm" is realized with a "Huge/Truly large detector"
- There are a lot of space for improvements/challenges.
   A global efforts are needed and we are looking for equal footing partners in the world.
- The smaller detectors are not always inexpensive.

The key is Calorimeter

### Studies of performance – A. Chou (SLAC)

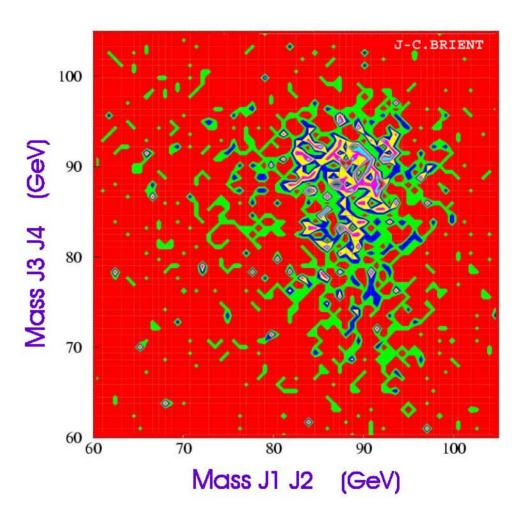
(comparing extremes in resolution/material)

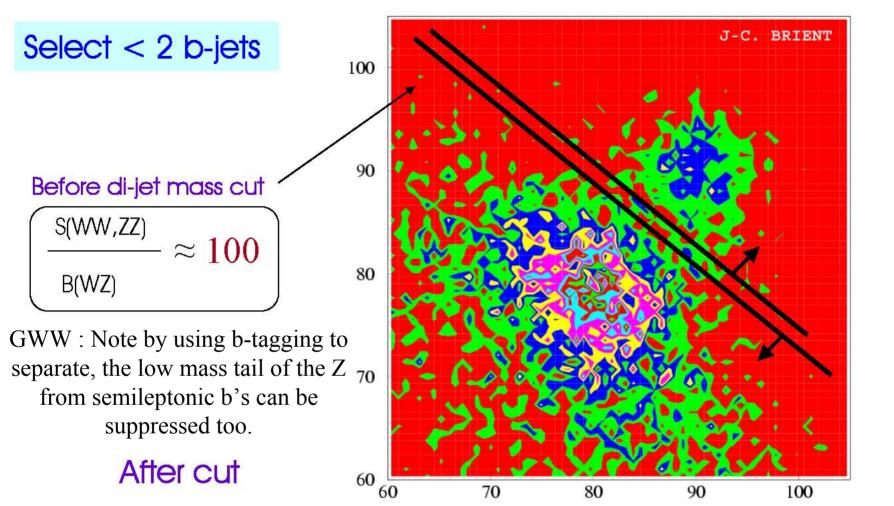




### Select $\geq$ 2 b-jets

 $\frac{\text{S(ZZ)}}{\text{B(WZ,WW)}} \approx 12.2$ 





#### WW region:

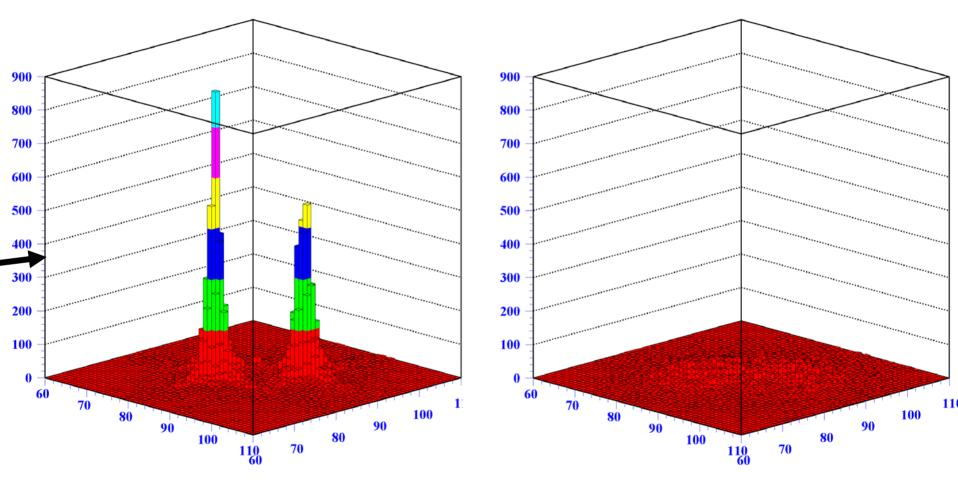
Contains 89 % of the WW and

$$\frac{\text{S(WW)}}{\text{B(ZZ, WZ)}} \approx 18.6$$

**ZZ region:**Contains 71 % of the ZZ

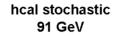
 $\frac{\text{S(ZZ)}}{\text{B(WW, WZ)}} \approx 2.4$ 

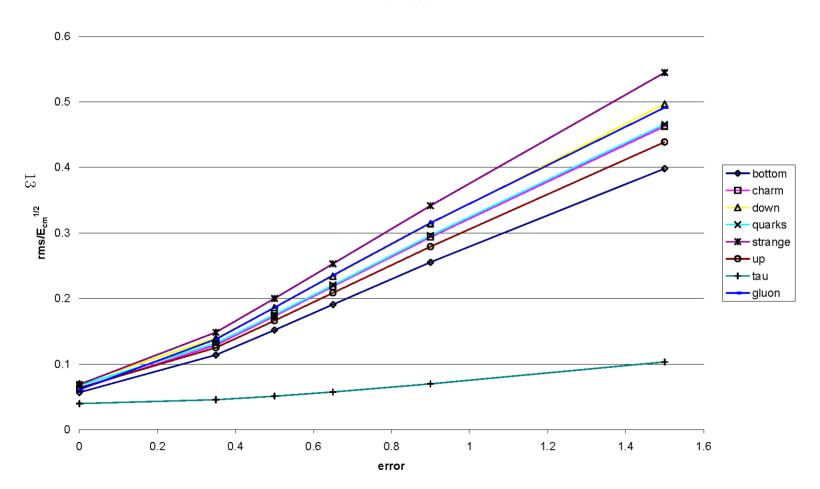
J.C. BRIENT



Intrinsic W, Z width only (perfect resolution)

 $60\% \sqrt{E_{jet}}$ 

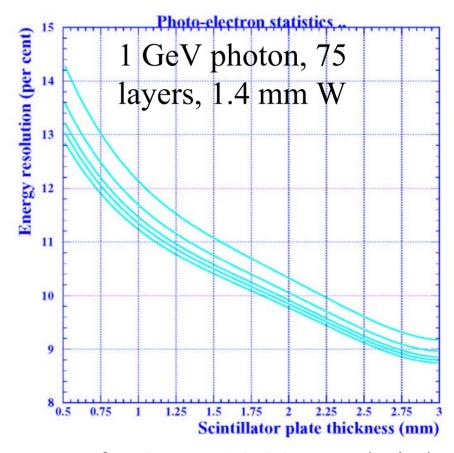




# Scint. Thickness – critical parameter for small $R_M$

Developments in tile-HCAL R&D, suggest light yields of 5 pe/mip/mm achievable with Silicon PMs – up to 20 pe/mip/mm with high QE devices.

Light-yield does not look to be overly critical. Can probably live with straight fibers.



Curves are for 2.5,  $5,10,20,\infty$  pe/mip/mm